

# Welcome to the great outdoors

# F2025 Hampton Recline

Full item instructions and extended details



### Thank you

for purchasing this product. At Quest we take every care to ensure that the product fulfils your expectations. We hope you enjoy using this product

#### **General Use**

Failure to follow the general use instructions below could lead to damage to the chair or injury to your person. Always read and follow these instructions when using the product.

- Always ensure that the legs are fully in position before using the chair.
- Ensure both locks are used when locking the recline in position.
- Always ensure all legs remain in contact with the ground and take extra care when using the chair on uneven ground as this can lead the lounger to move about.
- Children should always be under direct adult supervision when using this product and must not be allowed to operate any folding or adjustable mechanisms.
- Keep hands away from folding parts to prevent entrapment. Take care when opening, closing and or adjusting this product.
- Do not force the product at any time, the product will fold away without the need for undue force.
- Do not leave outside in severe weather conditions.
- Please retain all information for further reference



#### Quest manual download site

The quest manual download site can be found at the url below or the QR code to the left

http://www.questleisure.com/manuals.





#### Storage

To help keep your product looking newer for longer and prolong the life and use of the product, we recommend that the product is covered when not in use.

If the product is not going to be used for an extended period (such as a winter period) we recommend that it is carefully folded away and stored in a clean, dry and free from damp location.

#### Care and Cleaning Instructions

Never use and harsh or abrasive cleaners or brushes when cleaning this product as the frame and fabric may be damaged when doing so.

Never fold and put the product away when wet as this can trap water in the product, which can lead to mould and mildew build up.

- Fabric : We recommend using a dedicated fabric cleaner for the fabric, if one is not available simply warm soapy water. After it has been cleaned, rinse with clean water to make sure there's no soap or cleaner left inside the fabric. Once rinsed allow the product to dry naturally before folding away and storing.
- Frame : First allow any dirt to dry and brush with a soft brush to remove loose dirt. Once this is done wipe the frame down with warm soapy water and a soft cloth. Once cleaned allow to dry naturally before storing away.
- Side Table (If applicable) : Simply wipe the table down with warm soapy water and a soft cloth. Once cleaned dry with a towel or soft cloth afterwards.

# **Folding and Unfolding**

Details on how to use your product.

#### Folding and Unfolding


- Take the chair from the bag and stand the chair upright as shown (image 1), standing at the side of the chair with one hand of the back rest and one hand on the arm rest push these apart by pushing in opposite directions. Once the chair has started to open make sure the two-arm rest are free from there locking position by just lifting each one slightly, then you will be able to push the chair fully open by pushing the back rest and arm in opposite directions. If the chair does not want to open as shown, then the arms may be pushed back too far and caught on the back rest. If this is the case, release the arms by moving them forward and then try again.
- When you have the chair open with the legs fully apart (image 2) you can pull the back rest up into the upright position and push the arms down to lock the back rest in place.
- When you want to adjust the back rest whilst sitting in the chair just lift the arms up slightly and push the back rest back or pull forward on the arms.
- Then lifting both arms up slightly to release them from their locking position, pull arm on the arms rest and pull the back of the chair forward until the chair is closed, you might then need to fully close the chair by pushing the frame together.

You can also follow this process using the QR code below or going directly to the URL : <u>https://youtu.be/ztAdyTgmKxY</u>

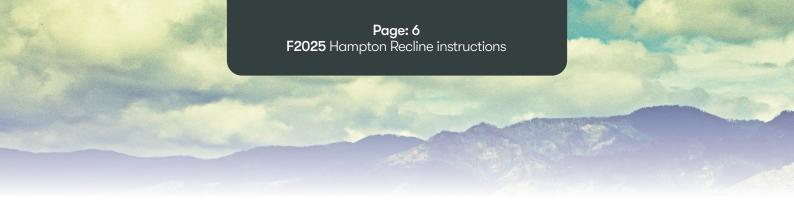




# Folding and Unfolding Details on how to use your product.



The Ragley Pro recline is shown in the images above as the Hampton recline was not avaiable at the time of print.



## Hang Tag Artwork

Below is a copy of the hang tag that came with your product. This is just for your reference and you should still keep the original that came with your product.



#### Quest Hampton range

Size: 59 x 59 x 110 cm Folded: 59 x 11 x 96 cm Seat height: 41 cm Seat width: 45 cm Weight: 4 kg Max load: 120 kg



**Quest manual download site** www.guestleisure.com/manuals

#### **Full Instructions**

Instructions, warranty and additional information can be found on the Quest manual download site by using the QR code or website URL above.

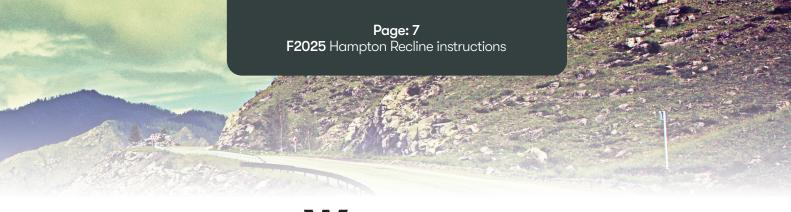
Warranty : 12 Months warranty.

#### www.questleisure.com

Recline chair Code: F2025



O





Details on the warranty that comes with your product.

Warranty: 12 Months (1 Year) warranty.

#### Warranty Claim

- In the unlikely event of a warranty claim, you must contact your retailer.
- If you have not registered your product, first fill out the registration form overleaf and take this with you when you go to your retailer.
- Take the product to your retailer that you purchased it from along with your proof of purchase and explain the issue with the retailer.
- The retailer will then check the product and get in touch with the wholesaler or manufacturer.
- The retailer will keep you informed of the progress of the claim.
- The wholesaler or manufacturer will not (unless under special circumstances) get in touch with you as all information will be passed back directly to the retailer.

#### Warranty Information

- This product comes with a full 12 month manufacturers defect warranty and covers any manufacturers defects for one (1) year from the date of the original purchase. It does not cover any damage occurred though:
  - The product falling, being dropped, scratched or damaged in any way.
  - The product has been technically changed by the owner or another third party
  - Improper use of the product.
  - Normal wear and tear which includes (but is not limited to): colour fading, wearing, stretching.
  - Weather damage which includes (but is not limited to) U.V. degradation and colour changing.
- The affected part will be replaced or repaired (manufacturers option) if they are found to be defective within the one (1) year time frame.
- The warranty will be void if the product has been subject to neglect, misuse, improper installation, misapplication, alteration or accident including, but not limited to, improper installation, maintenance or use of unauthorised parts or attachments.
- Damage caused by not following the instruction manual in full will invalidate the warranty, if this results in consequential damages, Quest will not be liable for these damages or any costs incurred due to these damages.
- Quest will not be liable for material damage or personal injury caused by improper use or if the safety instructions are not properly executed in full.
- All claims must be made though the retailer you purchased the product from and not direct with the wholesaler or manufacturer.
- Warranty claims cannot be honoured without an original dated receipt and or proof of purchase.
- By executing repairs the original warranty period of one (1) year will not be extended, nor the right to a complied new warranty. This warranty is only legal on European soil.
- This warranty does not overrule the European directive 2011/83/EU.
- This product may not be amended or changed.

# **RANGE FEATURES**

#### The Quest Hampton range is all about lightweight, weather resistance and value.

They use the high performance materials, with a high quality frame and lightweight fabric to give you an extremely comfortable chair, high on style and very lightweight. The use of the all weather fabric and aluminium frames also gives you excellent performance in any weather. The lounge bed also features the padded version of the QTex 2D mesh fabric.

#### **Textilene Fabric**

This is a very high quality two tone textilene fabric. The two tone pattern and colour scheme improve the look of the chair.

Not only does this fabric look great but it also performs excellent. The fabric is completely weatherproof, it does not matter if it gets wet as it drys extremely quickly, it has a UV coating to help protect itself against the sun rays and it is strong and durable to ensure it last for years.

The fabric is also quick dry thanks to its porous nature and the water repellent outer coating of the fabric. When it rains the majority of water runs though the material which means you are only left with a small amount on the fabric which dries quickly. This gives the material excellent weather resistance and means it can be used in any weather.

#### **High Quality Frame**

The frame used on the Hampton range is a high quality steel frame. It is coated with a high performance coating to give it an excellent weather resistance. The use of steel means that the frame is extremely strong and due to this the frame size has been kept small to help keep the weight down as well.

The high performance coating not only improves the natural strength and durability of the steel but also finishes the look and style of the Hampton range off with its modern black colour, which matches the two tone grey of the fabric to give a striking and modern feel to the range.





#### Cat No F2024

#### Hampton relax

This is the largest and most comfortable chair in the range. It is an anti-gravity lounger which allows you to lock the position of the chair in any position from flat to upright. This ensures that you can find the perfect position every time. The use of elastics down both sides gives added comfort as it allows the chair to give slightly when used. There are two locks (one on each arm rest) to lock the lounger in position every time. The extended fabric on the leg rest automatically comes up when you lean back supporting your legs fully adding to the level of comfort at all times. The comfort is finished with a padded head rest that can be moved up or down and even used as a lumbar support if required.



#### Cat No F2025

#### **Hampton Recline**

This is the entry level chair in the Hampton range. It gives an excellent balance of performance and value and folds flat in seconds and is extremely lightweight making it easy to carry and store away when not in use.

The reclining back allows you different reclines to suit your every mood and the padded head rest at the top finishes the chair off and adds comfort. The stability corners on the frame ensure it is steady and stable when in use.



#### Cat No F2026

#### Hampton Lounge

The lounge in the Hampton range gives you an excellent value sun bed and occasional bed for use when those unexpected guests arrive.

It folds away easily, making it easy to store away when not in use. It has a 4 position back rest which allows you to change the back from almost vertical to completely flat. The stability corners on the frame ensure it is steady and stable when in use and padded head rest can be moved up or down, or removed completely if required.





A few little extras to add to your product.



#### Cat No 124900

#### Quest Elite® furniture bag

- New improved colour and more durable material
- Premium quality
- Complete with its own carry bag
- Can fit multiple chairs in one bag Universal use
- Fabric: 600D Fabric Size: 67 x 18 x 113 cm
- Weight: 1.1 kg

#### Cat No 118914DP

Clamp on sun shade

- Adjustable position U.V. protection
- Universal use Anti glare Can be used on chairs, tables, prams, push chairs and more
- Canopy radius: 68.5 cm Height: 105 cm
- Folded size: 7 x 7 x 94 cm
- Weight: 0.3 kg.



Page: 13 F2025 Hampton Recline instructions

### Accessories

A few little extras to add to your product.



#### Cat No 124901

#### Quest Elite spare elastics

- Elasticated cord Metal end caps
- Fits all relax and comfort chairs
- QTY: 4 cords (2 different lengths)
- Length: 36 inches and 72 inches

#### Cat No F2024HC Quest head cushion or lumbar support

- Universal fit Universal use High quality
- Fits any chair between 45 and 60 cm width
- Size: 38 x 17 x 5cm. Weight: 0.22 kg.





#### Cat No F2024DT

#### Quest drinks tray

- Universal fit Universal use High quality
- Perfect addition to Hampton relax and recline
- Size: 31 x 17 x 4 cm. Weight: 0.21 kg



### www.questleisure.com



twitter.com/questleisure



facebook.com/questleisure



youtube.com/questleisure